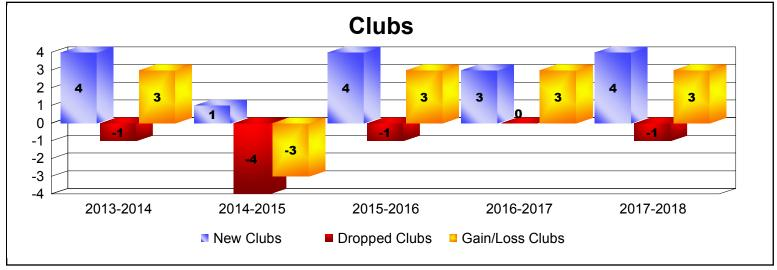
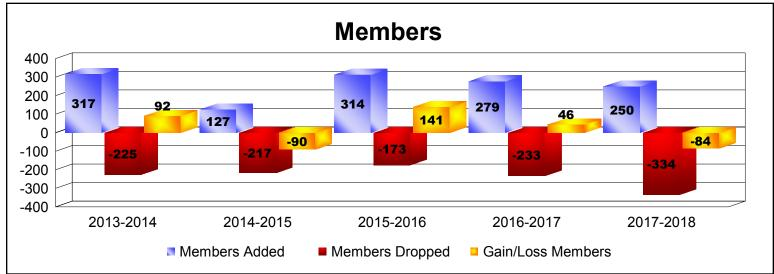
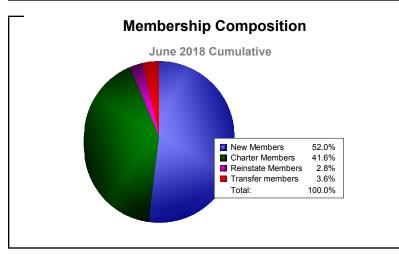
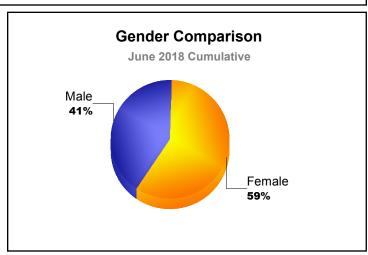
District 118 R As of June 2018 Cumulative

Year	New Clubs	Dropped Clubs	Gain/ Loss Clubs	New Members	Charter Members	Reinstate Members	Transfer Members	Total Member Added	Total Members Dropped	Gain/ Loss Members
2013-2014	4	-1	3	137	146	26	8	317	-225	92
2014-2015	1	-4	-3	97	25	3	2	127	-217	-90
2015-2016	4	-1	3	178	121	4	11	314	-173	141
2016-2017	3	0	3	175	90	8	6	279	-233	46
2017-2018	4	-1	3	130	104	7	9	250	-334	-84
Average	3	-1	2	143	97	10	7	257	-236	21









MBR0065 Page 1 of 1 8/27/2018 9:22:45AM